

nroug the

#### FRED S. KLEINER

Volume

GLOBAL HISTORY

FOURTEENTH EDITION







Australia • Brazil • Japan • Korea • Mexico • Singapore • Spain • United Kingdom • United States

This is an electronic version of the print textbook. Due to electronic rights restrictions, some third party content may be suppressed. Editorial review has deemed that any suppressed content does not materially affect the overall learning experience. The publisher reserves the right to remove content from this title at any time if subsequent rights restrictions require it. For valuable information on pricing, previous editions, changes to current editions, and alternate formats, please visit <u>www.cengage.com/highered</u> to search by ISBN#, author, title, or keyword for materials in your areas of interest.



Gardner's Art through the Ages: A Global History, Fourteenth Edition, Volume I Fred S. Kleiner

Publisher: Clark Baxter

- Senior Development Editor: Sharon Adams Poore
- Assistant Editor: Ashley Bargende
- Editorial Assistant: Elizabeth Newell
- Associate Media Editor: Kimberly Apfelbaum
- Senior Marketing Manager: Jeanne Heston
- Marketing Coordinator: Klaira Markenzon
- Senior Marketing Communications Manager: Heather Baxley
- Senior Content Project Manager: Lianne Ames
- Senior Art Director: Cate Rickard Barr
- Senior Print Buyer: Mary Beth Hennebury
- Rights Acquisition Specialist, Images: Mandy Groszko
- Production Service & Layout: Joan Keyes, Dovetail Publishing Services
- Text Designer: tani hasegawa
- Cover Designer: tani hasegawa
- Cover Image: © Scala/Art Resource, NY
- Compositor: Thompson Type, Inc.

#### © 2013, 2009, 2005 Wadsworth, Cengage Learning

ALL RIGHTS RESERVED. No part of this work covered by the copyright herein may be reproduced, transmitted, stored, or used in any form or by any means graphic, electronic, or mechanical, including but not limited to photocopying, recording, scanning, digitizing, taping, Web distribution, information networks, or information storage and retrieval systems, except as permitted under Section 107 or 108 of the 1976 United States Copyright Act, without the prior written permission of the publisher.

For product information and technology assistance, contact us at Cengage Learning Customer & Sales Support, 1-800-354-9706

For permission to use material from this text or product, submit all requests online at **www.cengage.com/permissions**. Further permissions questions can be emailed to **permissionrequest@cengage.com**.

Library of Congress Control Number: 2011931487

Student Edition ISBN-13: 978-1-111-77157-7 ISBN-10: 1-111-77157-X

#### Wadsworth

20 Channel Center Street Boston, MA 02210 USA

Cengage Learning is a leading provider of customized learning solutions with office locations around the globe, including Singapore, the United Kingdom, Australia, Mexico, Brazil and Japan. Locate your local office at **international.cengage.com/region** 

Cengage Learning products are represented in Canada by Nelson Education, Ltd.

For your course and learning solutions, visit **www.cengage.com**. Purchase any of our products at your local college store or at our preferred online store **www.cengagebrain.com**.

**Instructors:** Please visit **login.cengage.com** and log in to access instructor-specific resources.

Printed in the United States of America 1 2 3 4 5 6 7 15 14 13 12 11

Although the best-known paintings from ancient Pompeii are the frescoes depicting Greek mythological subjects, portraits adorned the walls of many Roman houses, especially in the atrium, the grand reception hall in which families often also displayed wax masks of their ancestors. Perhaps the finest of the preserved painted portraits from Pompeii is this tondo (painting in a circular frame) depicting a young woman wearing her hair in curls over her forehead and ears, a coiffure popular during the mid-first century CE. Nicknamed "Sappho" (after the famous ancient Greek poetess) because of the stylus and wax writing tablet she holds, she gazes at the viewer but seems lost in thought. The objects she holds are standard attributes in private portraits of Romans who wished to present themselves as cultured individuals.



Woman with stylus and writing tablet ("Sappho"), from a house in Insula Occidentale VI, Pompeii, Italy, ca. 55–70 CE. Fresco, 1'  $\frac{1}{4}$ " diameter. Museo Nazionale Archeologico, Naples.

Her gold hairnet and earrings attest to her wealth, real or imagined. In similar portraits from other Pompeian houses, the woman often appears beside her husband. The male portraits also conform to a set pattern. They hold a scroll beneath the chin and therefore share the literary pretensions of their spouse. In fact, a tondo portrait of a man with a scroll was a pendant image on the same wall as the "Sappho" tondo before excavators cut both portraits out of the wall and transferred them to the Archaeological Museum in Naples. The man and "Sappho" were undoubtedly husband and wife.

The identity of the painter is also unknown, but that is the norm in the history of art before the Renaissance, when the modern notion of individual artistic genius took root. *Art through the Ages* surveys the art of all periods from prehistory to the present, and worldwide, and examines how artworks of all kinds have always reflected the historical contexts in which they were created.



FRED S. KLEINER (Ph.D., Columbia University) is the author or co-author of the 10th, 11th, 12th, and 13th editions of *Art through the Ages: A Global History*, as well as the 1st, 2nd, and 3rd editions of *Art through the Ages: A Concise History*, and more than a hundred publications on Greek and Roman art and architecture, including *A History of Roman Art*, also published by Wadsworth, a part of Cengage Learning. He has taught the art history survey course for more than three decades, first at the University of Virginia and, since 1978, at Boston University, where he is currently Professor of Art History and Archaeology and Chair of the Department of History of Art and Architecture. From 1985 to 1998, he was Editor-in-Chief of the *American Journal of Archaeology*. Long acclaimed for his inspiring lectures

and dedication to students, Professor Kleiner won Boston University's Metcalf Award for Excellence in Teaching as well as the College Prize for Undergraduate Advising in the Humanities in 2002, and he is a two-time winner of the Distinguished Teaching Prize in the College of Arts and Sciences Honors Program. In 2007, he was elected a Fellow of the Society of Antiquaries of London, and, in 2009, in recognition of lifetime achievement in publication and teaching, a Fellow of the Text and Academic Authors Association.

# CONTENTS

PREFACE xi

# INTRODUCTION

WHAT IS ART HISTORY? 1

Art History in the 21st Century 2 Different Ways of Seeing 13

# CHAPTER 1

## ART BEFORE HISTORY 14

FRAMING THE ERA | The Dawn of Art 15

#### TIMELINE 16

Paleolithic Art 16

#### Neolithic Art 23

- MATERIALS AND TECHNIQUES: Paleolithic Cave Painting 20
- ART AND SOCIETY: Art in the Old Stone Age 21
- MATERIALS AND TECHNIQUES: The World's Oldest Paintings? 22
- MAP 1-1 Prehistoric sites in Europe 17

MAP 1-2 Neolithic sites in Anatolia and Mesopotamia 24

#### THE BIG PICTURE 29

# **CHAPTER 2** MESOPOTAMIA AND PERSIA 30

FRAMING THE ERA | The Cradle of Civilization 31

#### TIMELINE 32

Mesopotamia 32 Persia 48

- RELIGION AND MYTHOLOGY: The Gods and Goddesses of Mesopotamia 34
- MATERIALS AND TECHNIQUES: Mesopotamian Seals 39
- ART AND SOCIETY: Enheduanna, Priestess and Poet 41
- WRITTEN SOURCES: The Piety of Gudea 43
- ART AND SOCIETY: Hammurabi's Laws 44
- WRITTEN SOURCES: Babylon, City of Wonders 49
- MAP 2-1 Mesopotamia and Persia 32

### THE BIG PICTURE 53

# **CHAPTER 3** EGYPT UNDER THE PHARAOHS 54

FRAMING THE ERA | Divine Kingship on the Nile 55

#### TIMELINE 56

Egypt and Egyptology 56 Predynastic and Early Dynastic Periods 56 Old Kingdom 60 Middle Kingdom 67 New Kingdom 69

First Millennium BCE 80

- RELIGION AND MYTHOLOGY: The Gods and Goddesses
- of Egypt 57
- ART AND SOCIETY: Mummification and Immortality 61
- ARCHITECTURAL BASICS: Building the Great Pyramids 62
- ART AND SOCIETY: Hatshepsut, the Woman Who Would Be King 69

MAP 3-1 Ancient Egypt 56

THE BIG PICTURE 83

# **CHAPTER 4** THE PREHISTORIC AEGEAN 84

FRAMING THE ERA | Greece in the Age of Heroes 85

#### TIMELINE 86

Greece before Homer 86

Cycladic Art 87

Minoan Art 89

#### Mycenaean Art 95

ART AND SOCIETY: Archaeology, Art History, and the Art Market 88

ART AND SOCIETY: The Theran Eruption and the Chronology of Aegean Art 92

MAP 4-1 The prehistoric Aegean 86

#### THE BIG PICTURE 103

# **CHAPTER 5** ANCIENT GREECE 104

FRAMING THE ERA | The Perfect Temple 105

#### TIMELINE 106

The Greeks and Their Gods 106

#### Geometric and Orientalizing Periods 108

Archaic Period 111

#### Early and High Classical Periods 124

Late Classical Period 144

#### Hellenistic Period 153

- RELIGION AND MYTHOLOGY: The Gods and Goddesses of Mount Olympus 107
- MATERIALS AND TECHNIQUES: Greek Vase Painting 110
- ARCHITECTURAL BASICS: Greek Temple Plans 115
- ARCHITECTURAL BASICS: Doric and Ionic Orders 116
- RELIGION AND MYTHOLOGY: Herakles, Greatest of Greek Heroes 128
- MATERIALS AND TECHNIQUES: Hollow-Casting Life-Size Bronze Statues 130
- WRITTEN SOURCES: Polykleitos's Prescription for the Perfect Statue 132
- ART AND SOCIETY: The Hegeso Stele 142
- ARCHITECTURAL BASICS: The Corinthian Capital 152

MAP 5-1 The Greek world 106

#### THE BIG PICTURE 163

## CHAPTER 6

## THE ETRUSCANS 164

FRAMING THE ERA | The Rediscovery of Etruscan Art 165

#### TIMELINE 166

Etruria and the Etruscans 166

Early Etruscan Art 167

- Later Etruscan Art 172
- RELIGION AND MYTHOLOGY: Etruscan Counterparts of Greco-Roman Gods and Heroes 167
- WRITTEN SOURCES: Etruscan Artists in Rome 168
- ART AND SOCIETY: The "Audacity" of Etruscan Women 169 MAP 6-1 Italy in Etruscan times 166

THE BIG PICTURE 177

# **CHAPTER 7** THE ROMAN EMPIRE 178

FRAMING THE ERA | The Ancient World's Greatest Empire 179

#### TIMELINE 180

Rome, Caput Mundi 180

Republic 181

- Pompeii and the Cities of Vesuvius 188
- Early Empire 197
- High Empire 207

#### Late Empire 219

- ART AND SOCIETY: An Outline of Roman History 182
- ARCHITECTURAL BASICS: Roman Concrete Construction 184
- ART AND SOCIETY: Roman Ancestor Portraits 185
- ART AND SOCIETY: Art for Former Slaves 187
- WRITTEN SOURCES: An Eyewitness Account of the Eruption of Mount Vesuvius 188
- ARCHITECTURAL BASICS: The Roman House 190
- ART AND SOCIETY: Role Playing in Roman Portraiture 198
- WRITTEN SOURCES: The Golden House of Nero 202
- ART AND SOCIETY: Spectacles in the Colosseum 203
- WRITTEN SOURCES: Hadrian and Apollodorus of Damascus 212
- MATERIALS AND TECHNIQUES: laia of Cyzicus and the Art of Encaustic Painting 218
- MAP 7-1 The Roman Empire at the death of Trajan in 117 ce 180

THE BIG PICTURE 231

# **CHAPTER 8** LATE ANTIQUITY 232

FRAMING THE ERA Romans, Jews, and Christians 233

#### TIMELINE 234

The Late Antique World 234

#### Dura-Europos and Jewish Art 234

The Catacombs and Funerary Art 237

#### Architecture and Mosaics 242

#### Luxury Arts 248

- RELIGION AND MYTHOLOGY: Jewish Subjects in Christian Art 238
- RELIGION AND MYTHOLOGY: The Life of Jesus in Art 240
- MATERIALS AND TECHNIQUES: Mosaics 245
- MATERIALS AND TECHNIQUES: Medieval Manuscript Illumination 249
- MATERIALS AND TECHNIQUES: Ivory Carving 251
- MAP 8-1 The Mediterranean world in late antiquity 234

#### THE BIG PICTURE 253

# CHAPTER 9 BYZANTIUM 254

FRAMING THE ERA | Church and State United 255

#### TIMELINE 256

The Christian Roman Empire 256

Early Byzantine Art 257

Middle Byzantine Art 270

#### Late Byzantine Art 278

- WRITTEN SOURCES: The Emperors of New Rome 259
- ARCHITECTURAL BASICS: Pendentives and Squinches 262
- ART AND SOCIETY: Icons and Iconoclasm 269
- ART AND SOCIETY: Born to the Purple: Empress Zoe 273
- MAP 9-1 The Byzantine Empire at the death of Justinian in 565 256

#### THE BIG PICTURE 281

# CHAPTER 10

## THE ISLAMIC WORLD 282

FRAMING THE ERA | The Rise and Spread of Islam 283

#### TIMELINE 284

Early Islamic Art	284
Later Islamic Art	294

- RELIGION AND MYTHOLOGY: Muhammad and Islam 285
- ARCHITECTURAL BASICS: The Mosque 288
- WRITTEN SOURCES: Sinan the Great and the Mosque of Selim II 298
- MATERIALS AND TECHNIQUES: Islamic Tilework 299

ART AND SOCIETY: Christian Patronage of Islamic Art 304

MAP 10-1 The Islamic world around 1500 284

#### THE BIG PICTURE 305

## CHAPTER 11

## EARLY MEDIEVAL EUROPE 306

FRAMING THE ERA | Missionaries Spread Christian Art 307

#### TIMELINE 308

Art of the Warrior Lords 308

Hiberno-Saxon Art 311

Visigothic and Mozarabic Art 315

#### Carolingian Art 317

#### Ottonian Art 324

- ART AND SOCIETY: Medieval Books 312
- RELIGION AND MYTHOLOGY: The Four Evangelists 314
- ART AND SOCIETY: Charlemagne's *Renovatio Imperii Romani* 317
- RELIGION AND MYTHOLOGY: Medieval Monasteries and Benedictine Rule 322
- ART AND SOCIETY: Theophanu, a Byzantine Princess in Ottonian Germany 328
- MAP 11-1 The Carolingian Empire at the death of Charlemagne in 814 308

#### THE BIG PICTURE 331

## **CHAPTER 12** ROMANESQUE EUROPE 332

FRAMING THE ERA | The Rebirth of Monumental Sculpture 333

#### TIMELINE 334

European Culture in the New Millennium 334

France and Northern Spain 334

Holy Roman Empire 349

Italy 355

#### Normandy and England 357

- ART AND SOCIETY: Pilgrimage Roads in France and Spain 335
- RELIGION AND MYTHOLOGY: The Veneration of Relics 336
- WRITTEN SOURCES: Timber Roofs and Stone Vaults 339
- WRITTEN SOURCES: Bernard of Clairvaux on Cloister Sculpture 342

viii Contents

- ARCHITECTURAL BASICS: The Romanesque Church Portal 344
- RELIGION AND MYTHOLOGY: The Crusades 346
- ART AND SOCIETY: Romanesque Countesses, Queens, and Nuns 352
- MATERIALS AND TECHNIQUES: Embroidery and Tapestry 362
- MAP 12-1 Western Europe around 1100 335

THE BIG PICTURE 363

# **CHAPTER 13** GOTHIC EUROPE 364

FRAMING THE ERA | The Age of the Great Cathedrals 365

TIMELINE 366

France 366

England 389

#### Holy Roman Empire 392

- WRITTEN SOURCES: Abbot Suger and the Rebuilding of Saint-Denis 367
- ARCHITECTURAL BASICS: The Gothic Rib Vault 368
- ART AND SOCIETY: Paris, Schoolmen, and Scholasticism 372
- ARCHITECTURAL BASICS: The Gothic Cathedral 373
- MATERIALS AND TECHNIQUES: Stained-Glass Windows 375
- ART AND SOCIETY: Louis IX, the Saintly King 385

MAP 13-1 Europe around 1200 366

THE BIG PICTURE 399

# **CHAPTER 14** LATE MEDIEVAL ITALY 400

FRAMING THE ERA | Late Medieval or Proto-Renaissance? 401

#### TIMELINE 402

#### 13th Century 402

#### 14th Century 406

- RELIGION AND MYTHOLOGY: The Great Schism, Mendicant Orders, and Confraternities 404
- ART AND SOCIETY: Italian Artists' Names 405
- MATERIALS AND TECHNIQUES: Fresco Painting 408
- WRITTEN SOURCES: Artists' Guilds, Artistic Commissions, and Artists' Contracts 410
- ART AND SOCIETY: Artistic Training in Renaissance Italy 414

MAP 14-1 Italy around 1400 405

#### THE BIG PICTURE 421

# **CHAPTER 15** SOUTH AND SOUTHEAST ASIA BEFORE 1200 422

FRAMING THE ERA | The Life of the Buddha 423

#### TIMELINE 424

#### South Asia 424

Southeast Asia 441

- RELIGION AND MYTHOLOGY: Buddhism and Buddhist Iconography 427
- WRITTEN SOURCES: Ashoka's Conversion to Buddhism 428
- ARCHITECTURAL BASICS: The Stupa 430
- MATERIALS AND TECHNIQUES: The Painted Caves of Ajanta 433
- RELIGION AND MYTHOLOGY: Hinduism and Hindu Iconography 435
- ARCHITECTURAL BASICS: Hindu Temples 439
- MAP 15-1 South and Southeast Asian sites before 1200 424

#### THE BIG PICTURE 447

## CHAPTER 16 China and Korea To 1279 448

FRAMING THE ERA Chinese Silk for the Afterlife 449

#### TIMELINE 450

#### China 450

#### Korea 470

- MATERIALS AND TECHNIQUES: Chinese Earthenwares and Stonewares 451
- MATERIALS AND TECHNIQUES: Shang Bronze-Casting 452
- MATERIALS AND TECHNIQUES: Chinese Jade 454
- ARCHITECTURAL BASICS: Chinese Wooden Construction 457
- ART AND SOCIETY: The Silk Road 458
- MATERIALS AND TECHNIQUES: Chinese Painting Materials and Formats 459
- WRITTEN SOURCES: Xie He's Six Canons 460
- RELIGION AND MYTHOLOGY: Daoism and Confucianism 463
- RELIGION AND MYTHOLOGY: Chan Buddhism 470
- MAP 16-1 China during the Tang dynasty 450

#### THE BIG PICTURE 473

# CHAPTER 17

JAPAN BEFORE 1333 474

FRAMING THE ERA | Buddhism Spreads to Japan 475

TIMELINE 476

#### Japan before Buddhism 476

#### Buddhist Japan 480

- RELIGION AND MYTHOLOGY: Shinto 479
- ART AND SOCIETY: Heian Court Culture 485
- ART AND SOCIETY: Heian and Kamakura Artistic Workshops 487
- MAP 17-1 Japan before 1333 476

#### THE BIG PICTURE 489

## **CHAPTER 18**

## NATIVE ARTS OF THE AMERICAS BEFORE 1300 490

FRAMING THE ERA Ancient Cities in a New World 491

#### TIMELINE 492

The Ancient Americas 492 Mesoamerica 492 Intermediate Area 507 South America 507 North America 514 ART AND SOCIETY: The Mesoamerican Ball Game 501 MATERIALS AND TECHNIQUES: Andean Weaving 510

ART AND SOCIETY: Serpent Mound 516

MAP 18-1Early sites in Mesoamerica493MAP 18-2Early sites in Andean South America507MAP 18-3Early Native American sites in North America514

#### THE BIG PICTURE 519

# **CHAPTER 19** AFRICA BEFORE 1800 520

FRAMING THE ERA | Sacred Kingship in Benin 521

#### TIMELINE 522

African Peoples and Art Forms 522 Prehistory and Early Cultures 522

11th to 18th Centuries 527

- ART AND SOCIETY: Dating African Art and Identifying African Artists 523
- ART AND SOCIETY: Art and Leadership in Africa 526
- ART AND SOCIETY: Ruler Portraiture at Ile-Ife 527
- MAP 19-1 Precolonial African peoples and sites 524

#### THE BIG PICTURE 533

NOTES 534 GLOSSARY 537 BIBLIOGRAPHY 550 CREDITS 560 MUSEUM INDEX 563 SUBJECT INDEX 567

# PREFACE

## THE GARDNER LEGACY IN THE 21ST CENTURY

I take great pleasure in introducing the extensively revised and expanded 14th edition of *Gardner's Art through the Ages: A Global History*, which, like the enhanced 13th edition, is a hybrid art history textbook—the first, and still the only, introductory survey of the history of art of its kind. This innovative new kind of "Gardner" retains all of the best features of traditional books on paper while harnessing 21st-century technology to increase by 25% the number of works examined—without increasing the size or weight of the book itself and at very low additional cost to students compared to a larger book.

When Helen Gardner published the first edition of *Art through the Ages* in 1926, she could not have imagined that more than 85 years later instructors all over the world would still be using her textbook in their classrooms. Indeed, if she were alive today, she would not recognize the book that, even in its traditional form, long ago became—and remains—the most widely read introduction to the history of art and architecture in the English language. During the past half-century, successive authors have constantly reinvented Helen Gardner's groundbreaking global survey, always keeping it fresh and current, and setting an ever-higher standard with each new edition. I am deeply gratified that both professors and students seem to agree that the 13th edition, released in 2008, lived up to that venerable tradition, for they made it the number-one choice for art history survey courses. I hope they will find the 14th edition of this best-selling book exceeds their high expectations.

In addition to the host of new features (enumerated below) in the book proper, the 14th edition follows the enhanced 13th edition in incorporating an innovative new online component. All new copies of the 14th edition are packaged with an access code to a web site with *bonus essays* and *bonus images* (with zoom capability) of more than 300 additional important paintings, sculptures, buildings, and other art forms of all eras, from prehistory to the present and worldwide. The selection includes virtually all of the works professors have told me they wished had been in the 13th edition, but were not included for lack of space. I am extremely grateful to Cengage Learning/Wadsworth for the considerable investment of time and resources that has made this remarkable hybrid textbook possible.

In contrast to the enhanced 13th edition, the online component is now fully integrated into the 14th edition. Every one of the more than 300 bonus images is cited in the text of the traditional book and a thumbnail image of each work, with abbreviated caption, is inset into the text column where the work is mentioned. The integration extends also to the maps, index, glossary, and chapter summaries, which seamlessly merge the printed and online information. The 14th edition is in every way a unified, comprehensive history of art and architecture, even though the text is divided into paper and digital components.

## KEY FEATURES OF THE 14TH EDITION

In this new edition, I have added several important features while retaining the basic format and scope of the previous edition. Once again, the hybrid Gardner boasts roughly 1,700 photographs, plans, and drawings, nearly all in color and reproduced according to the highest standards of clarity and color fidelity, including hundreds of new images, among them a new series of superb photos taken by Jonathan Poore exclusively for Art through the Ages during three photographic campaigns in France and Italy in 2009, 2010, and 2011. The online component also includes custom videos made at each site by Sharon Adams Poore. This extraordinary new archive of visual material ranges from ancient Roman ruins in southern France to Romanesque and Gothic churches in France and Tuscany to Le Corbusier's modernist chapel at Ronchamp and the postmodern Pompidou Center and the Louvre Pyramide in Paris. The 14th edition also features the highly acclaimed architectural drawings of John Burge. Together, these exclusive photographs, videos, and drawings provide readers with a visual feast unavailable anywhere else.

The captions accompanying those illustrations contain, as before, a wealth of information, but, as in the 13th edition, scales accompany not only all architectural plans, as is the norm, but also appear next to each photograph of a painting, statue, or other artwork—another unique feature of the Gardner text. The works discussed in the 14th edition of *Art through the Ages* vary enormously in size, from colossal sculptures carved into mountain cliffs and paintings that cover entire walls or ceilings to tiny figurines, coins, and jewelry that one can hold in the hand. Although the captions contain the pertinent dimensions, it is difficult for students who have never seen the paintings or statues in person to translate those dimensions into an appreciation of the real size of the objects. The scales provide an effective and direct way to visualize how big or how small a given artwork is and its relative size compared with other objects in the same chapter and throughout the book.

Also retained in this edition are the Quick-Review Captions introduced in the 13th edition. Students have overwhelmingly reported that they found these brief synopses of the most significant aspects of each artwork or building illustrated invaluable when preparing for examinations. These extended captions accompany not only every image in the printed book but also all the digital images in the online supplement. Another popular tool introduced in the 13th edition to aid students in reviewing and mastering the material reappears in the 14th edition. Each chapter ends with a full-page feature called *The Big Picture*, which sets forth in bulletpoint format the most important characteristics of each period or artistic movement discussed in the chapter. Small illustrations of characteristic works accompany the summary of major points. The 14th edition, however, introduces two new features in every chapter: a timeline summarizing the major developments during the era treated (again in bullet-point format for easy review) and a chapteropening essay on a characteristic painting, sculpture, or building. Called *Framing the Era*, these in-depth essays are accompanied by a general view and four enlarged details of the work discussed.

The 14th edition of Art through the Ages is available in several different traditional paper formats—a single hardcover volume; two paperback volumes designed for use in the fall and spring semesters of a yearlong survey course; a six-volume "backpack" set; and an interactive e-book version. Another pedagogical tool not found in any other introductory art history textbook is the Before 1300 section that appears at the beginning of the second volume of the paperbound version of the book and at the beginning of Book D of the backpack edition. Because many students taking the second half of a survey course will not have access to Volume I or to Books A, B, and C, I have provided a special set of concise primers on architectural terminology and construction methods in the ancient and medieval worlds, and on mythology and religion-information that is essential for understanding the history of art after 1300, both in the West and the East. The subjects of these special boxes are Greco-Roman Temple Design and the Classical Orders; Arches and Vaults; Basilican Churches; Central-Plan Churches; The Gods and Goddesses of Mount Olympus; The Life of Jesus in Art; Buddhism and Buddhist Iconography; and Hinduism and Hindu Iconography.

Boxed essays once again appear throughout the book as well. In this edition the essays are more closely tied to the main text than ever before. Consistent with that greater integration, almost all boxes now incorporate photographs of important artworks discussed in the text proper that also illustrate the theme treated in the boxed essays. These essays fall under six broad categories:

Architectural Basics boxes provide students with a sound foundation for the understanding of architecture. These discussions are concise explanations, with drawings and diagrams, of the major aspects of design and construction. The information included is essential to an understanding of architectural technology and terminology. The boxes address questions of how and why various forms developed, the problems architects confronted, and the solutions they used to resolve them.

*Materials and Techniques* essays explain the various media artists employed from prehistoric to modern times. Since materials and techniques often influence the character of artworks, these discussions contain essential information on why many monuments appear as they do.

*Religion and Mythology* boxes introduce students to the principal elements of the world's great religions, past and present, and to the representation of religious and mythological themes in painting and sculpture of all periods and places. These discussions of belief systems and iconography give readers a richer understanding of some of the greatest artworks ever created.

Art and Society essays treat the historical, social, political, cultural, and religious context of art and architecture. In some instances, specific monuments are the basis for a discussion of broader themes. *Written Sources* present and discuss key historical documents illuminating important monuments of art and architecture throughout the world. The passages quoted permit voices from the past to speak directly to the reader, providing vivid and unique insights into the creation of artworks in all media.

Finally, in the *Artists on Art* boxes, artists and architects throughout history discuss both their theories and individual works.

For every new edition of Art through the Ages, I also reevaluate the basic organization of the book. In the 14th edition, the unfolding narrative of the history of art in Europe and America is no longer interrupted with "excursions" to Asia, Africa, and Oceania. Those chapters are now grouped together at the end of Volumes I and II and in backpack Books D and F. And the treatment of the art of the later 20th century and the opening decade of the 21st century has been significantly reconfigured. There are now separate chapters on the art and architecture of the period from 1945 to 1980 and from 1980 to the present. Moreover, the second chapter (Chapter 31, "Contemporary Art Worldwide") is no longer confined to Western art but presents the art and architecture of the past three decades as a multifaceted global phenomenon. Furthermore, some chapters now appear in more than one of the paperbound versions of the book in order to provide enhanced flexibility to instructors who divide the global history of art into two or three semester-long courses. Chapter 14-on Italian art from 1200 to 1400-appears in both Volumes I and II and in backpack Books B and D. The Islamic and contemporary art chapters appear in both the Western and non-Western backpack subdivisions of the full global text.

Rounding out the features in the book itself is a greatly expanded Bibliography of books in English with several hundred new entries, including both general works and a chapter-by-chapter list of more focused studies; a Glossary containing definitions of all italicized terms introduced in both the printed and online texts; and, for the first time, a complete museum index listing all illustrated artworks by their present location.

The 14th edition of *Art through the Ages* also features a host of state-of-the-art online resources (enumerated on page xv).

### WRITING AND TEACHING THE HISTORY OF ART

Nonetheless, some things have not changed in this new edition, including the fundamental belief that guided Helen Gardner so many years ago-that the primary goal of an introductory art history textbook should be to foster an appreciation and understanding of historically significant works of art of all kinds from all periods and from all parts of the globe. Because of the longevity and diversity of the history of art, it is tempting to assign responsibility for telling its story to a large team of specialists. The original publisher of Art through the Ages took this approach for the first edition prepared after Helen Gardner's death, and it has now become the norm for introductory art history surveys. But students overwhelmingly say the very complexity of the global history of art makes it all the more important for the story to be told with a consistent voice if they are to master so much diverse material. I think Helen Gardner would be pleased to know that Art through the Ages once again has a single storyteller-aided in no small part by invaluable advice from well over a hundred reviewers and other consultants whose assistance I gladly acknowledge at the end of this Preface.

I continue to believe that the most effective way to tell the story of art through the ages, especially to anyone studying art history

Copyright 2012 Cengage Learning. All Rights Reserved. May not be copied, scanned, or duplicated, in whole or in part. Due to electronic rights, some third party content may be suppressed from the eBook and/or eChapter(s). Editorial review has deemed that any suppressed content does not materially affect the overall learning experience. Cengage Learning reserves the right to remove additional content at any time if subsequent rights restrictions require i

for the first time, is to organize the vast array of artistic monuments according to the civilizations that produced them and to consider each work in roughly chronological order. This approach has not merely stood the test of time. It is the most appropriate way to narrate the *history* of art. The principle underlying my approach to every period of art history is that the enormous variation in the form and meaning of the paintings, sculptures, buildings, and other artworks men and women have produced over the past 30,000 years is largely the result of the constantly changing contexts in which artists and architects worked. A historically based narrative is therefore best suited for a global history of art because it enables the author to situate each work discussed in its historical, social, economic, religious, and cultural context. That is, after all, what distinguishes art history from art appreciation.

In the 1926 edition of Art through the Ages, Helen Gardner discussed Henri Matisse and Pablo Picasso in a chapter entitled "Contemporary Art in Europe and America." Since then many other artists have emerged on the international scene, and the story of art through the ages has grown longer and even more complex. As already noted, that is reflected in the addition of a new chapter at the end of the book on contemporary art in which developments on all continents are treated together for the first time. Perhaps even more important than the new directions artists and architects have taken during the past several decades is that the discipline of art history has also changed markedly-and so too has Helen Gardner's book. The 14th edition fully reflects the latest art historical research emphases while maintaining the traditional strengths that have made previous editions of Art through the Ages so popular. While sustaining attention to style, chronology, iconography, and technique, I also ensure that issues of patronage, function, and context loom large in every chapter. I treat artworks not as isolated objects in sterile 21st-century museum settings but with a view toward their purpose and meaning in the society that produced them at the time they were produced. I examine not only the role of the artist or architect in the creation of a work of art or a building, but also the role of the individuals or groups who paid the artists and influenced the shape the monuments took. Further, in this expanded hybrid edition, I devote more space than ever before to the role of women and women artists in societies worldwide over time. In every chapter, I have tried to choose artworks and buildings that reflect the increasingly wide range of interests of scholars today, while not rejecting the traditional list of "great" works or the very notion of a "canon." Indeed, the expanded hybrid nature of the 14th edition has made it possible to illustrate and discuss scores of works not traditionally treated in art history survey texts without reducing the space devoted to canonical works.

## CHAPTER-BY-CHAPTER CHANGES IN THE 14TH EDITION

All chapters feature many new photographs, revised maps, revised Big Picture chapter-ending summaries, and changes to the text reflecting new research and discoveries.

**Introduction:** What is Art History? New painting by Ogata Korin added.

**1: Art before History.** New Framing the Era essay "The Dawn of Art" and new timeline. Göbekli Tepe added.

**2: Mesopotamia and Persia.** New Framing the Era essay "The Cradle of Civilization" and new timeline.

**3: Egypt under the Pharaohs.** New Framing the Era essay "Divine Kingship on the Nile" and new timeline. Hatshepsut's expedition to Punt added.

**4: The Prehistoric Aegean.** New Framing the Era essay "Greece in the Age of Heroes" and new timeline. Mycenean ivory goddesses added.

**5: Ancient Greece.** New Framing the Era essay "The Perfect Temple" and new timeline. Euphronios *Death of Sarpedon* and Olympia Apollo added.

**6: The Etruscans.** New Framing the Era essay "The Rediscovery of Etruscan Art" and new timeline. Tomb of the Augurs added.

**7: The Roman Empire.** New Framing the Era essay "The Ancient World's Greatest Empire" and new timeline. New box on "Roman Ancestor Portraits" added. Column of Trajan frieze and new portrait of Caracalla added.

**8: Late Antiquity.** New Framing the Era essay "Romans, Jews, and Christians" and new timeline. Villa Torlonia Jewish catacomb and Mildenhall treasure added.

**9: Byzantium.** New Framing the Era essay "Church and State United" and new timeline. Revised discussion of iconoclasm and of Byzantine women. New box on "Born to the Purple: Empress Zoe."

**10: The Islamic World.** New Framing the Era essay "The Rise and Spread of Islam" and new timeline. Muqarnas tilework of Imam Mosque, Isfahan, added.

**11: Early Medieval Europe.** New Framing the Era essay "Missionaries and the Spread of Christian Art" and new timeline. Detail photos of Book of Kells added.

**12: Romanesque Europe.** New Framing the Era essay "The Rebirth of Monumental Sculpture" and new timeline. New photos of newly cleaned Autun tympanum and many other French churches. Revised boxes on "Pilgrimage Roads in France and Spain" and "The Veneration of Relics." Reliquary of St. Foy added.

**13: Gothic Europe.** New Framing the Era essay "The Age of the Great Cathedrals" and new timeline. Extensive new photographic documentation of French churches and portal sculpture. Expanded treatment of German Gothic art and architecture.

14: Late Medieval Italy. New Framing the Era essay "Late Medieval or Proto-Renaissance?" and new timeline. New series of photos of architecture and sculpture in Florence, Orvieto, Pisa, and Siena. Andrea Pisano Baptistery doors added.

**15: South and Southeast Asia before 1200.** New Framing the Era essay "The Life of the Buddha" and new timeline. New series of photos of Buddhist and Hindu monuments.

**16: China and Korea to 1279.** New Framing the Era essay "Chinese Silk for the Afterlife" and new timeline. Flying horse of Governor-General Zhang and Korean statuette of bodhisattva Maitreya added.

**17: Japan before 1333.** New Framing the Era essay "Buddhism Spreads to Japan" and new timeline. Kosho's portrait of the priest Kuya added.

**18: Native Arts of the Americas before 1300.** New Framing the Era essay "Ancient Cities in a New World" and new timeline. Expanded discussions of Teotihuacán and Chichén Itzá.

**19: Africa before 1800.** New Framing the Era essay "Sacred Kingship in Benin" and new timeline. Seated statue of a man from Tada added.

Go to the online instructor companion site or PowerLecture for a more detailed list of chapter-by-chapter changes and the figure number transition guide.

## ACKNOWLEDGMENTS

A work as extensive as a global history of art could not be undertaken or completed without the counsel of experts in all areas of world art. As with previous editions, Cengage Learning/Wadsworth has enlisted more than a hundred art historians to review every chapter of Art through the Ages in order to ensure that the text lives up to the Gardner reputation for accuracy as well as readability. I take great pleasure in acknowledging here the important contributions to the 14th edition made by the following : Michael Jay Adamek, Ozarks Technical Community College; Charles M. Adelman, University of Northern Iowa; Christine Zitrides Atiyeh, Kutztown University; Gisele Atterberry, Joliet Junior College; Roann Barris, Radford University; Philip Betancourt, Temple University; Karen Blough, SUNY Plattsburgh; Elena N. Boeck, DePaul University; Betty Ann Brown, California State University Northridge; Alexandra A. Carpino, Northern Arizona University; Anne Walke Cassidy, Carthage College; Harold D. Cole, Baldwin Wallace College; Sarah Cormack, Webster University, Vienna; Jodi Cranston, Boston University; Nancy de Grummond, Florida State University; Kelley Helmstutler Di Dio, University of Vermont; Owen Doonan, California State University Northridge; Marilyn Dunn, Loyola University Chicago; Tom Estlack, Pittsburgh Cultural Trust; Lois Fichner-Rathus, The College of New Jersey; Arne R. Flaten, Coastal Carolina University; Ken Friedman, Swinburne University of Technology; Rosemary Gallick, Northern Virginia Community College; William V. Ganis, Wells College; Marc Gerstein, University of Toledo; Clive F. Getty, Miami University; Michael Grillo, University of Maine; Amanda Hamilton, Northwest Nazarene University; Martina Hesser, Heather Jensen, Brigham Young University; Grossmont College; Mark Johnson, Brigham Young University; Jacqueline E. Jung, Yale University; John F. Kenfield, Rutgers University; Asen Kirin, University of Georgia; Joanne Klein, Boise State University; Yu Bong Ko, Tappan Zee High School; Rob Leith, Buckingham Browne & Nichols School; Adele H. Lewis, Arizona State University; Kate Alexandra Lingley, University of Hawaii-Manoa; Ellen Longsworth, Merrimack College; Matthew Looper, California State University-Chico; Nuria Lledó Tarradell, Universidad Complutense, Madrid; Anne McClanan, Portland State University; Mark Magleby, Brigham Young University; Gina Miceli-Hoffman, Moraine Valley Community College; William Mierse, University of Vermont; Amy Morris, Southeastern Louisiana University; Charles R. Morscheck, Drexel University; Johanna D. Movassat, San Jose State University; Carola Naumer, Truckee Meadows Community College; Irene Nero, Southeastern Louisiana University; Robin O'Bryan, Harrisburg Area Community College; Laurent Odde, Kutztown University of Pennsylvania; E. Suzanne Owens, Lorain County Community College; Catherine Pagani, The University of Alabama; Martha Peacock, Brigham Young University; Mabi Ponce de Leon, Bexley High School; Curtis Runnels, Boston University; Malia E. F. Serrano, Grossmont College; Molly Skjei, Normandale Community College; James Swensen, Brigham Young University; John Szostak, University of Hawaii-Manoa; Fred T. Smith, Kent State University; Thomas F. Strasser, Providence College; Katherine H. Tachau, University of Iowa; Debra Thompson, Glendale Community College; Alice Y. Tseng, Boston University; Carol Ventura, Tennessee Technological University; Marc Vincent, Baldwin Wallace College; Deborah Waite, University of Hawaii–Manoa; Lawrence Waldron, Saint John's University; Victoria Weaver, Millersville University; and Margaret Ann Zaho, University of Central Florida.

I am especially indebted to the following for creating the instructor and student materials for the 14th edition: William J. Allen, Arkansas State University; Ivy Cooper, Southern Illinois University Edwardsville; Patricia D. Cosper, The University of Alabama at Birmingham; Anne McClanan, Portland State University; and Amy M. Morris, Southeastern Louisiana University. I also thank the members of the Wadsworth Media Advisory Board for their input: Frances Altvater, University of Hartford; Roann Barris, Radford University; Bill Christy, Ohio University-Zanesville; Annette Cohen, Great Bay Community College; Jeff Davis, The Art Institute of Pittsburgh–Online Division; Owen Doonan, California State University-Northridge; Arne R. Flaten, Coastal Carolina University; Carol Heft, Muhlenberg College; William Mierse, University of Vermont; Eleanor F. Moseman, Colorado State University; and Malia E. F. Serrano, Grossmont College.

I am also happy to have this opportunity to express my gratitude to the extraordinary group of people at Cengage Learning/ Wadsworth involved with the editing, production, and distribution of Art through the Ages. Some of them I have now worked with on various projects for nearly two decades and feel privileged to count among my friends. The success of the Gardner series in all of its various permutations depends in no small part on the expertise and unflagging commitment of these dedicated professionals, especially Clark Baxter, publisher; Sharon Adams Poore, senior development editor (as well as videographer extraordinaire); Lianne Ames, senior content project manager; Mandy Groszko, rights acquisitions specialist; Kimberly Apfelbaum, associate media editor; Robert White, product manager; Ashley Bargende, assistant editor; Elizabeth Newell, editorial assistant; Amy Bither and Jessica Jackson, editorial interns; Cate Rickard Barr, senior art director; Jeanne M. Heston, senior marketing manager, Heather Baxley, senior marketing communications manager, and the incomparable group of local sales representatives who have passed on to me the welcome advice offered by the hundreds of instructors they speak to daily during their visits to college campuses throughout North America.

I am also deeply grateful to the following out-of-house contributors to the 14th edition: the peerless and tireless Joan Keyes, Dovetail Publishing Services; Helen Triller-Yambert, development editor; Ida May Norton, copy editor; Do Mi Stauber and Michael Brackney, indexers; Susan Gall, proofreader; tani hasegawa, designer; Catherine Schnurr, Mary-Lise Nazaire, Lauren McFalls, and Corey Geissler, PreMediaGlobal, photo researchers; Alma Bell, Scott Paul, John Pierce, and Lori Shranko, Thompson Type; Jay and John Crowley, Jay's Publishing Services; Mary Ann Lidrbauch, art manuscript preparer; and, of course, Jonathan Poore and John Burge, for their superb photos and architectural drawings.

Finally, I owe thanks to my former co-author, Christin J. Mamiya of the University of Nebraska–Lincoln, for her friendship and advice, especially with regard to the expanded contemporary art section of the 14th edition, as well as to my colleagues at Boston University and to the thousands of students and the scores of teaching fellows in my art history courses since I began teaching in 1975. From them I have learned much that has helped determine the form and content of *Art through the Ages* and made it a much better book than it otherwise might have been.

Fred S. Kleiner

# RESOURCES

## FOR FACULTY

### PowerLecture with Digital Image Library

This flashdrive is an all-in-one lecture and class presentation tool that makes it easy to assemble, edit, and present customized lectures for your course using Microsoft® PowerPoint®. The Digital Image Library provides high-resolution images (maps, diagrams, and most of the fine art images from the text, including the over 300 new images) for lecture presentations, either in PowerPoint format, or in individual file formats compatible with other image-viewing software. A zoom feature allows you to magnify selected portions of an image for more detailed display in class, or you can display images side by side for comparison. You can easily add your own images to those from the text. The Google Earth™ application allows you to zoom in on an entire city, as well as key monuments and buildings. There are links to specific figures for every chapter in the book. PowerLecture also includes an Image Transition Guide, an electronic Instructor's Manual and a Test Bank with multiplechoice, matching, short-answer, and essay questions in ExamView® computerized format. The text-specific Microsoft® PowerPoint® slides are created for use with JoinIn<sup>™</sup>, software for classroom personal response systems (clickers).

## WebTutor<sup>™</sup> with eBook on WebCT<sup>®</sup> and Blackboard<sup>®</sup>

WebTutor<sup>™</sup> enables you to assign preformatted, text-specific content that is available as soon as you log on. You can also customize the WebTutor<sup>™</sup> environment in any way you choose. Content includes the Interactive ebook, Test Bank, Practice Quizzes, Video Study Tools, and CourseMate<sup>™</sup>.

#### To order, contact your Cengage Learning representative.

## FOR STUDENTS

#### CourseMate<sup>TM</sup> with eBook

Make the most of your study time by accessing everything you need to succeed in one place. Open the interactive eBook, take notes, review image and audio flashcards, watch videos, and take practice quizzes online with CourseMate<sup>™</sup>. You will find hundreds of zoomable, high-resolution bonus images (represented by thumbnail images in the text) along with discussion of the images, videos created specifically to enhanced your reading comprehension, audio chapter summaries, compare-and-contrast activities, Guide to Studying, and more.

#### **Slide Guides**

The Slide Guide is a lecture companion that allows you to take notes alongside thumbnails of the same art images that are shown in class. This handy booklet includes reproductions of the images from the book with full captions, page numbers, and space for note taking. It also includes Google Earth<sup>™</sup> exercises for key cities, monuments, and buildings that will take you to these locations to better understand the works you are studying.

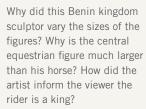
To order, go to www.cengagebrain.com



Art historians seek to understand not only why individual artworks appear as they do but also why those works exist at all. Who paid this African artist to make this bronze plaque? Why?



Dating and signing artworks are relatively recent practices. How can art historians determine when an unlabeled work such as this one was made, and by whom? Style, technique, and subject are clues.







**l-1** King on horseback with attendants, from Benin, Nigeria, ca. 1550–1680. Bronze, 1'  $7\frac{1''}{2}$  high. Metropolitan Museum of Art, New York (Michael C. Rockefeller Memorial Collection, gift of Nelson A. Rockefeller).







into this plaque representing a king and his attendants projecting in high relief from the background plane?

hat is art history? Except when referring to the modern academic discipline, people do not often juxtapose the words art and history. They tend to think of history as the record and interpretation of past human actions, particularly social and political actions. In contrast, most think of art, quite correctly, as part of the present—as something people can see and touch. Of course, people cannot see or touch history's vanished human events, but a visible, tangible artwork is a kind of persisting event. One or more artists made it at a certain time and in a specific place, even if no one now knows who, when, where, or why. Although created in the past, an artwork continues to exist in the present, long surviving its times. The first painters and sculptors died 30,000 years ago, but their works remain, some of them exhibited in glass cases in museums built only a few years ago.

Modern museum visitors can admire these objects from the remote past-and countless others humankind has produced over the millennia, whether small bronze sculptures from Africa (FIG. I-1) or large paintings on canvas by American artists (FIG. I-2)-without any knowledge of the circumstances leading to the creation of those works. The beauty or sheer size of an object can impress people, the artist's virtuosity in the handling of ordinary or costly materials can dazzle them, or the subject depicted can move them emotionally. Viewers can react to what they see, interpret the work in the light of their own experience, and judge it a success or a failure. These are all valid responses to a work of art. But the enjoyment and appreciation of artworks in museum settings are relatively recent phenomena, as is the creation of artworks solely for museum-going audiences to view.

Today, it is common for artists to work in private studios and to create paintings, sculptures, and other objects commercial art galleries will offer for sale. This is what American painter CLYFFORD STILL (1904–1980) did when he created large canvases (FIG. 1-2) of pure color titled simply with the year of their creation. Usually, someone the artist has never met will purchase the artwork and display it in a setting the artist has never seen. This practice is not a new phenomenon in the history of art-an ancient potter decorating a vase for sale at a village market stall probably did not know who would buy the pot or where it would be housed—but it is not at all typical. In fact, it is exceptional. Throughout history, most artists created paintings, sculptures, and other objects for specific patrons and settings and to fulfill a specific purpose, even if today no one knows the original contexts of those artworks. Museum visitors can appreciate the visual and tactile qualities of these objects, but they cannot understand why they were made or why they appear as they do without knowing the circumstances of their creation. Art appreciation does not require knowledge of the historical context of an artwork (or a building). Art history does.



**I-2** CLYFFORD STILL, *1948-C*, 1948. Oil on canvas,  $6' 8\frac{7''}{8} \times 5' 8\frac{3''}{4}$ . Hirshhorn Museum and Sculpture Garden, Smithsonian Institution, Washington, D.C. (purchased with funds of Joseph H. Hirshhorn, 1992).

Clyfford Still painted this abstract composition without knowing who would purchase it or where it would be displayed, but throughout history, most artists created works for specific patrons and settings.

Thus, a central aim of art history is to determine the original context of artworks. Art historians seek to achieve a full understanding not only of why these "persisting events" of human history look the way they do but also of why the artistic events happened at all. What unique set of circumstances gave rise to the construction of a particular building or led an individual patron to commission a certain artist to fashion a singular artwork for a specific place? The study of history is therefore vital to art history. And art history is often indispensable for a thorough understanding of history. Art objects and buildings are historical documents that can shed light on the peoples who made them and on the times of their creation in ways other historical documents may not. Furthermore, artists and architects can affect history by reinforcing or challenging cultural values and practices through the objects they create and the structures they build. Thus, the history of art and architecture is inseparable from the study of history, although the two disciplines are not the same.

The following pages introduce some of the distinctive subjects art historians address and the kinds of questions they ask, and explain some of the basic terminology they use when answering these questions. Readers armed with this arsenal of questions and terms will be ready to explore the multifaceted world of art through the ages.

## ART HISTORY IN THE 21ST CENTURY

Art historians study the visual and tangible objects humans make and the structures humans build. Scholars traditionally have classified these works as architecture, sculpture, the pictorial arts (painting, drawing, printmaking, and photography), and the craft arts, or arts of design. The craft arts comprise utilitarian objects, such as ceramics, metalwork, textiles, jewelry, and similar accessories of ordinary living. Artists of every age have blurred the boundaries among these categories, but this is especially true today, when multimedia works abound.

Beginning with the earliest Greco-Roman art critics, scholars have studied objects their makers consciously manufactured as "art" and to which the artists assigned formal titles. But today's art historians also study a multitude of objects their creators and owners almost certainly did not consider to be "works of art." Few ancient Romans, for example, would have regarded a coin bearing their emperor's portrait as anything but money. Today, an art museum may exhibit that coin in a locked case in a climate-controlled room, and scholars may subject it to the same kind of art historical analysis as a portrait by an acclaimed Renaissance or modern sculptor or painter.

The range of objects art historians study is constantly expanding and now includes, for example, computer-generated images, whereas in the past almost anything produced using a machine would not have been regarded as art. Most people still consider the performing arts—music, drama, and dance—as outside art history's realm because these arts are fleeting, impermanent media. But during the past few decades, even this distinction between "fine art" and "performance art" has become blurred. Art historians, however, generally ask the same kinds of questions about what they study, whether they employ a restrictive or expansive definition of art.

### The Questions Art Historians Ask

**HOW OLD IS IT?** Before art historians can write a history of art, they must be sure they know the date of each work they study. Thus, an indispensable subject of art historical inquiry is *chronology*, the dating of art objects and buildings. If researchers cannot determine a monument's age, they cannot place the work in its historical context. Art historians have developed many ways to establish, or at least approximate, the date of an artwork.


*Physical evidence* often reliably indicates an object's age. The material used for a statue or painting—bronze, plastic, or oil-based pigment, to name only a few—may not have been invented before a certain time, indicating the earliest possible date (the *terminus post quem:* Latin "point after which") someone could have fashioned the work. Or artists may have ceased using certain materials—such as specific kinds of inks and papers for drawings—at a known time, providing the latest possible date (the *terminus ante quem:* Latin "point before which") for objects made of those materials. Sometimes the material (or the manufacturing technique) of an object or a building can establish a very precise date of production or construction. The study of tree rings, for instance, usually can determine within a narrow range the date of a wood statue or a timber roof beam.

Documentary evidence can help pinpoint the date of an object or building when a dated written document mentions the work. For example, official records may note when church officials commissioned a new altarpiece—and how much they paid to which artist. *Internal evidence* can play a significant role in dating an artwork. A painter might have depicted an identifiable person or a kind of hairstyle, clothing, or furniture fashionable only at a certain time. If so, the art historian can assign a more accurate date to that painting.

*Stylistic evidence* is also very important. The analysis of *style* an artist's distinctive manner of producing an object—is the art historian's special sphere. Unfortunately, because it is a subjective assessment, stylistic evidence is by far the most unreliable chronological criterion. Still, art historians find style a very useful tool for establishing chronology.

WHAT IS ITS STYLE? Defining artistic style is one of the key elements of art historical inquiry, although the analysis of artworks solely in terms of style no longer dominates the field the way it once did. Art historians speak of several different kinds of artistic styles.

*Period style* refers to the characteristic artistic manner of a specific era or span of years, usually within a distinct culture, such as "Archaic Greek" or "High Renaissance." But many periods do not display any stylistic unity at all. How would someone define the artistic style of the second decade of the new millennium in North



I-3 Choir of Beauvais Cathedral (looking east), Beauvais, France, rebuilt after 1284.

The style of an object or building often varies from region to region. This cathedral has towering stone vaults and large stained-glass windows typical of 13th-century French architecture.

America? Far too many crosscurrents exist in contemporary art for anyone to describe a period style of the early 21st century—even in a single city such as New York.


*Regional style* is the term art historians use to describe variations in style tied to geography. Like an object's date, its *provenance*, or place of origin, can significantly determine its character. Very often two artworks from the same place made centuries apart are more similar than contemporaneous works from two different regions. To cite one example, usually only an expert can distinguish between an Egyptian statue carved in 2500 BCE and one made in 500 BCE. But no one would mistake an Egyptian statue of 500 BCE for one of the same date made in Greece or Mexico.

Considerable variations in a given area's style are possible, however, even during a single historical period. In late medieval Europe, French architecture differed significantly from Italian architecture. The interiors of Beauvais Cathedral (FIG. **I-3**) and the church of Santa Croce (FIG. **I-4**) in Florence typify the architectural styles of France and Italy, respectively, at the end of the 13th century. The rebuilding of the east end of Beauvais Cathedral began in 1284. Construction commenced on Santa Croce only 10 years later. Both structures employ the *pointed arch* characteristic of this era, yet the two churches differ strikingly. The French church has towering stone ceilings and large expanses of colored windows, whereas the Italian building has a low timber roof and small, widely separated windows. Because the



I-4 Interior of Santa Croce (looking east), Florence, Italy, begun 1294.

In contrast to Beauvais Cathedral (Fig. I-3), this contemporaneous Florentine church conforms to the quite different regional style of Italy. The building has a low timber roof and small windows.




**I-5** GEORGIA O'KEEFFE, *Jack-in-the-Pulpit No. 4*, 1930. Oil on canvas, 3'  $4'' \times 2'$  6". National Gallery of Art, Washington (Alfred Stieglitz Collection, bequest of Georgia O'Keeffe).

O'Keeffe's paintings feature close-up views of petals and leaves in which the organic forms become powerful abstract compositions. This approach to painting typifies the artist's distinctive personal style.

two contemporaneous churches served similar purposes, regional style mainly explains their differing appearance.

Personal style, the distinctive manner of individual artists or architects, often decisively explains stylistic discrepancies among monuments of the same time and place. In 1930 the American painter GEORGIA O'KEEFFE (1887-1986) produced a series of paintings of flowering plants. One of them-Jack-in-the-Pulpit No. 4 (FIG. 1-5)—is a sharply focused close-up view of petals and leaves. O'Keeffe captured the growing plant's slow, controlled motion while converting the plant into a powerful abstract composition of lines, forms, and colors (see the discussion of art historical vocabulary in the next section). Only a year later, another American artist, BEN SHAHN (1898–1969), painted The Passion of Sacco and Vanzetti (FIG. 1-6), a stinging commentary on social injustice inspired by the trial and execution of two Italian anarchists, Nicola Sacco and Bartolomeo Vanzetti. Many people believed Sacco and Vanzetti had been unjustly convicted of killing two men in a robbery in 1920. Shahn's painting compresses time in a symbolic representation of the trial and its aftermath. The two executed men lie in their coffins. Presiding over them are the three members of the commission (headed by a college president wearing academic cap and gown) who declared the original trial fair and cleared the way for the



**I-6** BEN SHAHN, *The Passion of Sacco and Vanzetti*, 1931–1932. Tempera on canvas,  $7' \frac{1''}{2} \times 4'$ . Whitney Museum of American Art, New York (gift of Edith and Milton Lowenthal in memory of Juliana Force).

O'Keeffe's contemporary, Shahn developed a style markedly different from hers. His paintings are often social commentaries on recent events and incorporate readily identifiable people.

executions. Behind, on the wall of a stately government building, hangs the framed portrait of the judge who pronounced the initial sentence. Personal style, not period or regional style, sets Shahn's canvas apart from O'Keeffe's. The contrast is extreme here because of the very different subjects the artists chose. But even when two artists depict the same subject, the results can vary widely. The *way* O'Keeffe painted flowers and the *way* Shahn painted faces are distinctive and unlike the styles of their contemporaries. (See the "Who Made It?" discussion on page 6.)

The different kinds of artistic styles are not mutually exclusive. For example, an artist's personal style may change dramatically during a long career. Art historians then must distinguish among

#### 4 Introduction WHAT IS ART HISTORY?

Copyright 2012 Cengage Learning. All Rights Reserved. May not be copied, scanned, or duplicated, in whole or in part. Due to electronic rights, some third party content may be suppressed from the eBook and/or eChapter(s). Editorial review has deemed that any suppressed content does not materially affect the overall learning experience. Cengage Learning reserves the right to remove additional content at any time if subsequent rights restrictions require i





# I-7 GISLEBERTUS, The weighing of souls, detail of *Last Judgment* (FIG. 12-1), west tympanum of Saint-Lazare, Autun, France, ca. 1120–1135.

In this high relief portraying the weighing of souls on judgment day, Gislebertus used disproportion and distortion to dehumanize the devilish figure yanking on the scales of justice.

the different period styles of a particular artist, such as the "Rose Period" and the "Cubist Period" of the prolific 20thcentury artist Pablo Picasso.

WHAT IS ITS SUBJECT? Another major concern of art historians is, of course, subject matter, encompassing the story, or narrative; the scene presented; the action's time and place; the persons involved; and the environment and its details. Some artworks, such as modern *abstract* paintings (FIG. I-2), have no subject, not even a setting. The "subject" is the artwork itself—its colors, textures, composition, and size. But when artists represent people, places, or actions, viewers must identify these features to achieve complete understanding of the work. Art historians traditionally separate pictorial subjects into various categories, such as religious, historical, mythological, *genre* (daily life), portraiture, *landscape* (a depiction of a place), *still life* (an arrangement of inanimate objects), and their numerous subdivisions and combinations.

*Iconography*—literally, the "writing of images"—refers both to the content, or subject, of an artwork, and to the study of content in art. By extension, it also includes the study of *symbols*, images that stand for other images or encapsulate ideas. In Christian art, two intersecting lines of unequal length or a simple geometric cross can serve as an emblem of the religion as a whole, symbolizing the cross of Jesus Christ's crucifixion. A symbol also can be a familiar object the artist imbued with greater meaning. A balance or scale, for example, may symbolize justice or the weighing of souls on judgment day (FIG. **1-7**).

Artists may depict figures with unique *attributes* identifying them. In Christian art, for example, each of the authors of the biblical gospel books, the four evangelists (FIG. **1-8**), has a distinctive attribute. People can recognize Saint John by the eagle associated with him, Luke by the ox, Mark by the lion, and Matthew by the winged man.

Throughout the history of art, artists have used *personi-fications*—abstract ideas codified in human form. Worldwide, people visualize Liberty as a robed woman wearing a rayed crown and holding a torch because of the fame of the colossal statue set up in New York City's harbor in 1886.

# **I-8** The four evangelists, folio 14 verso of the *Aachen* Gospels, ca. 810. Ink and tempera on vellum, $1' \times 9\frac{1''}{2}$ . Domschatzkammer, Aachen.

Artists depict figures with attributes in order to identify them for viewers. The authors of the four gospels have distinctive attributes—eagle (John), ox (Luke), lion (Mark), and winged man (Matthew).



**I-9** ALBRECHT DÜRER, *The Four Horsemen of the Apocalypse*, ca. 1498. Woodcut, 1'  $3\frac{1}{4}'' \times 11''$ . Metropolitan Museum of Art, New York (gift of Junius S. Morgan, 1919).

Personifications are abstract ideas codified in human form. Here, Albrecht Dürer represented Death, Famine, War, and Pestilence as four men on charging horses, each one carrying an identifying attribute.

The Four Horsemen of the Apocalypse (FIG. **I-9**) is a terrifying late-15th-century depiction of the fateful day at the end of time when, according to the Bible's last book, Death, Famine, War, and Pestilence will annihilate the human race. German artist ALBRECHT DÜRER (1471–1528) personified Death as an emaciated old man with a pitchfork. Dürer's Famine swings the scales for weighing human souls (compare FIG. I-7), War wields a sword, and Pestilence draws a bow.

Even without considering style and without knowing a work's maker, informed viewers can determine much about the work's period and provenance by iconographical and subject analysis alone. In *The Passion of Sacco and Vanzetti* (FIG. I-6), for example, the two coffins, the trio headed by an academic, and the robed judge in the background are all pictorial clues revealing the painting's subject. The work's date must be after the trial and execution, probably while the event was still newsworthy. And because the two men's deaths caused the greatest outrage in the United States, the painter–social critic was probably American.

**WHO MADE IT?** If Ben Shahn had not signed his painting of Sacco and Vanzetti, an art historian could still assign, or *attribute* (make an *attribution* of), the work to him based on knowledge of


the artist's personal style. Although signing (and dating) works is quite common (but by no means universal) today, in the history of art countless works exist whose artists remain unknown. Because personal style can play a major role in determining the character of an artwork, art historians often try to attribute anonymous works to known artists. Sometimes they assemble a group of works all thought to be by the same person, even though none of the objects in the group is the known work of an artist with a recorded name. Art historians thus reconstruct the careers of artists such as "the Achilles Painter," the anonymous ancient Greek artist whose masterwork is a depiction of the hero Achilles. Scholars base their attributions on internal evidence, such as the distinctive way an artist draws or carves drapery folds, earlobes, or flowers. It requires a keen, highly trained eye and long experience to become a connoisseur, an expert in assigning artworks to "the hand" of one artist rather than another. Attribution is subjective, of course, and ever open to doubt. At present, for example, international debate rages over attributions to the famous 17th-century Dutch painter Rembrandt van Rijn.

Sometimes a group of artists works in the same style at the same time and place. Art historians designate such a group as a *school. School* does not mean an educational institution or art academy. The term connotes only shared chronology, style, and geography. Art historians speak, for example, of the Dutch school of the 17th century and, within it, of subschools such as those of the cities of Haarlem, Utrecht, and Leyden.

WHO PAID FOR IT? The interest many art historians show in attribution reflects their conviction that the identity of an artwork's maker is the major reason the object looks the way it does. For them, personal style is of paramount importance. But in many times and places, artists had little to say about what form their work would take. They toiled in obscurity, doing the bidding of their *patrons*, those who paid them to make individual works or employed them on a continuing basis. The role of patrons in dictating the content and shaping the form of artworks is also an important subject of art historical inquiry.

In the art of portraiture, to name only one category of painting and sculpture, the patron has often played a dominant role in deciding how the artist represented the subject, whether that person was the patron or another individual, such as a spouse, son, or mother. Many Egyptian pharaohs and some Roman emperors, for example, insisted artists depict them with unlined faces and perfect youthful bodies no matter how old they were when portrayed. In these cases, the state employed the sculptors and painters, and the artists had no choice but to portray their patrons in the officially approved manner. This is why Augustus, who lived to age 76, looks so young in his portraits (FIG. **I-10**). Although Roman emperor for more than 40 years, Augustus demanded artists always represent him as a young, godlike head of state.

All modes of artistic production reveal the impact of patronage. Learned monks provided the themes for the sculptural decoration of medieval church portals (FIG. I-7). Renaissance princes and popes dictated the subject, size, and materials of artworks destined for display in buildings also constructed according to their specifications. An art historian could make a very long list of commissioned works, and it would indicate patrons have had diverse tastes and needs throughout the history of art and consequently have demanded different kinds of art. Whenever a patron contracts an artist or architect to paint, sculpt, or build in a prescribed manner, personal style often becomes a very minor factor in the ultimate



**I-10** Bust of Augustus wearing the corona civica, early first century CE. Marble, 1' 5" high. Glyptothek, Munich.

Patrons frequently dictate the form their portraits will take. The Roman emperor Augustus demanded he always be portrayed as a young, godlike head of state even though he lived to age 76.

appearance of the painting, statue, or building. In these cases, the identity of the patron reveals more to art historians than does the identity of the artist or school. The portrait of Augustus illustrated here (FIG. I-10)—showing the emperor wearing a *corona civica*, or civic crown—was the work of a virtuoso sculptor, a master wielder of hammer and chisel. But scores of similar portraits of this Roman emperor also exist today. They differ in quality but not in kind from this one. The patron, not the artist, determined the character of these artworks. Augustus's public image never varied.

### The Words Art Historians Use

As in all fields of study, art history has its own specialized vocabulary consisting of hundreds of words, but certain basic terms are indispensable for describing artworks and buildings of any time and place. They make up the essential vocabulary of *formal analysis*, the visual analysis of artistic form. Definitions and discussions of the most important art historical terms follow.

FORM AND COMPOSITION Form refers to an object's shape and structure, either in two dimensions (for example, a figure

painted on a canvas) or in three dimensions (such as a statue carved from a marble block). Two forms may take the same shape but may differ in their color, texture, and other qualities. *Composition* refers to how an artist *composes* (organizes) forms in an artwork, either by placing shapes on a flat surface or by arranging forms in space.

**MATERIAL AND TECHNIQUE** To create art forms, artists shape materials (pigment, clay, marble, gold, and many more) with tools (pens, brushes, chisels, and so forth). Each of the materials and tools available has its own potentialities and limitations. Part of all artists' creative activity is to select the *medium* and instrument most suitable to the purpose—or to develop new media and tools, such as bronze and concrete in antiquity and cameras and computers in modern times. The processes artists employ, such as applying paint to canvas with a brush, and the distinctive, personal ways they handle materials constitute their *technique*. Form, material, and technique interrelate and are central to analyzing any work of art.


**LINE** Among the most important elements defining an artwork's shape or form is *line*. A line can be understood as the path of a point moving in space, an invisible line of sight. More commonly, however, artists and architects make a line visible by drawing (or chiseling) it on a *plane*, a flat surface. A line may be very thin, wirelike, and delicate. It may be thick and heavy. Or it may alternate quickly from broad to narrow, the strokes jagged or the outline broken. When a continuous line defines an object's outer shape, art historians call it a *contour line*. All of these line qualities are present in Dürer's *The Four Horsemen of the Apocalypse* (FIG. I-9). Contour lines define the basic shapes of clouds, human and animal limbs, and weapons. Within the forms, series of short broken lines create shadows and textures. An overall pattern of long parallel strokes suggests the dark sky on the frightening day when the world is about to end.

**COLOR** Light reveals all *colors*. Light in the world of the painter and other artists differs from natural light. Natural light, or sunlight, is whole or *additive light*. As the sum of all the wavelengths composing the visible *spectrum*, it may be disassembled or fragmented into the individual colors of the spectral band. The painter's light in art—the light reflected from pigments and objects—is *subtractive light*. Paint pigments produce their individual colors by reflecting a segment of the spectrum while absorbing all the rest. Green pigment, for example, subtracts or absorbs all the light in the spectrum except that seen as green.

*Hue* is the property giving a color its name. Although the spectrum colors merge into each other, artists usually conceive of their hues as distinct from one another. Color has two basic variables—the apparent amount of light reflected and the apparent purity. A change in one must produce a change in the other. Some terms for these variables are *value*, or *tonality* (the degree of lightness or darkness), and *intensity*, or *saturation* (the purity of a color, its brightness or dullness).

Artists call the three basic colors—red, yellow, and blue—the *primary colors*. The *secondary colors* result from mixing pairs of primaries: orange (red and yellow), purple (red and blue), and green (yellow and blue). *Complementary colors* represent the pairing of a primary color and the secondary color created from mixing the two other primary colors—red and green, yellow and purple, and blue and orange. They "complement," or complete, each other, one absorbing colors the other reflects.

Copyright 2012 Cengage Learning. All Rights Reserved. May not be copied, scanned, or duplicated, in whole or in part. Due to electronic rights, some third party content may be suppressed from the eBook and/or eChapter(s). Editorial review has deemed that any suppressed content does not materially affect the overall learning experience. Cengage Learning reserves the right to remove additional content at any time if subsequent rights restrictions require it.



**I-11** JOSEF ALBERS, *Homage to the Square: "Ascending,"* 1953. Oil on composition board, 3'  $7\frac{1}{2}'' \times 3' 7\frac{1}{2}''$ . Whitney Museum of American Art, New York.

Albers painted hundreds of canvases using the same composition but employing variations in hue, saturation, and value in order to reveal the relativity and instability of color perception.

Artists can manipulate the appearance of colors, however. One artist who made a systematic investigation of the formal aspects of art, especially color, was JOSEF ALBERS (1888-1976), a German-born artist who emigrated to the United States in 1933. In connection with his studies, Albers created the series Homage to the Square-hundreds of paintings, most of which are color variations on the same composition of concentric squares, as in the illustrated example (FIG. I-11). The series reflected Albers's belief that art originates in "the discrepancy between physical fact and psychic effect."1 Because the composition in most of these paintings remains constant, the works succeed in revealing the relativity and instability of color perception. Albers varied the hue, saturation, and value of each square in the paintings in this series. As a result, the sizes of the squares from painting to painting appear to vary (although they remain the same), and the sensations emanating from the paintings range from clashing dissonance to delicate serenity. Albers explained his motivation for focusing on color juxtapositions:

They [the colors] are juxtaposed for various and changing visual effects.... Such action, reaction, interaction ... is sought in order to make obvious how colors influence and change each other; that the same color, for instance—with different grounds or neighbors—looks different.... Such color deceptions prove that we see colors almost never unrelated to each other.<sup>2</sup>

**TEXTURE** The term *texture* refers to the quality of a surface, such as rough or shiny. Art historians distinguish between true texture, that is, the tactile quality of the surface, and represented texture, as when painters depict an object as having a certain tex-

ture even though the pigment is the true texture. Sometimes artists combine different materials of different textures on a single surface, juxtaposing paint with pieces of wood, newspaper, fabric, and so forth. Art historians refer to this mixed-media technique as *collage*. Texture is, of course, a key determinant of any sculpture's character. People's first impulse is usually to handle a work of sculpture even though museum signs often warn "Do not touch!" Sculptors plan for this natural human response, using surfaces varying in texture from rugged coarseness to polished smoothness. Textures are often intrinsic to a material, influencing the type of stone, wood, plastic, clay, or metal sculptors select.

**SPACE, MASS, AND VOLUME** *Space* is the bounded or boundless "container" of objects. For art historians, space can be the real three-dimensional space occupied by a statue or a vase or contained within a room or courtyard. Or space can be *illusionistic*, as when painters depict an image (or illusion) of the three-dimensional spatial world on a two-dimensional surface.

Mass and volume describe three-dimensional objects and space. In both architecture and sculpture, mass is the bulk, density, and weight of matter in space. Yet the mass need not be solid. It can be the exterior form of enclosed space. Mass can apply to a solid Egyptian pyramid or stone statue, to a church, synagogue, or mosque—architectural shells enclosing sometimes vast spaces and to a hollow metal statue or baked clay pot. Volume is the space that mass organizes, divides, or encloses. It may be a building's interior spaces, the intervals between a structure's masses, or the amount of space occupied by three-dimensional objects such as a statue, pot, or chair. Volume and mass describe both the exterior and interior forms of a work of art—the forms of the matter of which it is composed and the spaces immediately around the work and interacting with it.

**PERSPECTIVE AND FORESHORTENING** Perspective is one of the most important pictorial devices for organizing forms in space. Throughout history, artists have used various types of perspective to create an illusion of depth or space on a two-dimensional surface. The French painter CLAUDE LORRAIN (1600-1682) employed several perspective devices in Embarkation of the Queen of Sheba (FIG. 1-12), a painting of a biblical episode set in a 17th-century European harbor with a Roman ruin in the left foreground. For example, the figures and boats on the shoreline are much larger than those in the distance. Decreasing the size of an object makes it appear farther away. Also, the top and bottom of the port building at the painting's right side are not parallel horizontal lines, as they are in a real building. Instead, the lines converge beyond the structure, leading the viewer's eye toward the hazy, indistinct sun on the horizon. These perspective devices-the reduction of figure size, the convergence of diagonal lines, and the blurring of distant forms-have been familiar features of Western art since the ancient Greeks. But it is important to note at the outset that all kinds of perspective are only pictorial conventions, even when one or more types of perspective may be so common in a given culture that people accept them as "natural" or as "true" means of representing the natural world.

In Waves at Matsushima (FIG. **I-13**), a Japanese seascape painting on a six-part folding screen, OGATA KORIN (1658–1716) ignored these Western perspective conventions. A Western viewer might interpret the left half of Korin's composition as depicting the distant horizon, as in Claude's painting, but the sky is a flat, unnatural gold, and in five of the six sections of the composition, waves fill the

Copyright 2012 Cengage Learning. All Rights Reserved. May not be copied, scanned, or duplicated, in whole or in part. Due to electronic rights, some third party content may be suppressed from the eBook and/or eChapter(s). Editorial review has deemed that any suppressed content does not materially affect the overall learning experience. Cengage Learning reserves the right to remove additional content at any time if subsequent rights restrictions require it.



#### **I-12** CLAUDE LORRAIN, *Embarkation of the Queen of Sheba*, 1648. Oil on canvas, 4' $10'' \times 6' 4''$ . National Gallery, London.

To create the illusion of a deep landscape, Claude Lorrain employed perspective, reducing the size of and blurring the most distant forms. Also, all diagonal lines converge on a single point.

full height of the screen. The rocky outcroppings decrease in size with distance, but all are in sharp focus, and there are no shadows. The Japanese artist was less concerned with locating the boulders and waves in space than with composing shapes on a surface, playing the water's swelling curves against the jagged contours of the rocks. Neither the French nor the Japanese painting can be said to project "correctly" what viewers "in fact" see. One painting is not a "better" picture of the world than the other. The European and Asian artists simply approached the problem of picture-making differently.



1 ft.

**I-13** OGATA KORIN, *Waves at Matsushima*, Edo period, ca. 1700–1716. Six-panel folding screen, ink, color, and gold leaf on paper, 4'  $11\frac{1''}{8} \times 12'\frac{7''}{8}$ . Museum of Fine Arts, Boston (Fenollosa-Weld Collection).

Korin was more concerned with creating an intriguing composition of shapes on a surface than with locating boulders and waves in space. Asian artists rarely employed Western perspective.